

Big Data in Healthcare in a Machine Learning

Luvi¹, Manpreet², Ms Bhavisha³

^{1,2} student, IV SEM,M.C.A, DAV Institute of Engineering and Technology, Jalandhar, Punjab, India ³Assistance Professor, M.C.A, DAV Institute of Engineering and Technology, Jalandhar, Punjab, India

Date of Submission: 18-05-2024

Date of Acceptance: 28-05-2024

ABSTRACT: In recent years, large amounts of data have begun to be managed in many medical applications, large papers have been created by many organizations around the world. Data that includes other characteristics, volume, distribution and more is called big data. The healthcare industry faces the need to process large amounts of data from disparate sources, which are known to produce large amounts of heterogeneous data. By tuning some of the existing machine learning algorithms, we want to predict or recognize patterns, then AI could be the way forward. This article provides a brief overview of the functions and methods of big data and big data analytics, which play an important and relevant role in medical information. In this article, we compare machine learning algorithms. We need to use all machine learning algorithms currently available to predict accurate outcomes in patient care.

KEYWORDS: Big data, Bigdata Analytics, Predictive Analytics, Machine Learning, Apache Spark.

I. INTRODUCTION

Huge information on persistent healthcare, compliance and various administrative requests are made quickly in all areas, counting security. As the populace of the world proceeds to extend with human life expectancy, models for treatment are advancing quickly and information are required to bolster those choices basic such quick alter. Later outline- works for comprehensive information examination of wellbeing data have been created over a wide assortment of settings, such as the examination of persistent inclinations and the appraisal of care costs and results to decide the most secure and most cost-effective treatments. Within the consider of wellbeing data, health-care data informatics is depicted as the assimilation of restorative sciences. Wellbeing computing acquisition, capacity incorporates the and compilation of data to upgrade healthcare

providers' performance.

In today's specialized environment, get to, inquire about, the foremost often spoken words are securing and handling enormous information. Huge information examination may be a apparatus for collecting information fromdifferent sources and after that extricating information and after that analyzing it in arrange to discover valuable realities and insights inside this information recuperation. Such information investigation not as it were makes a difference to find the mystery realities and measurements of most huge information, but it moreover categorizes the information or positions the information in regard to the significant information it contains. The method of extricating data from a wide assortment of information within the brief huge information analysis.

Predictive analytics in this industry will deliver outstanding comes about by progressing benefit quality. There's a require for quantitative work within the healthcare industry. In any case, the foremost imperative definitions incorporate prescient analytics, counting mathematical approaches like information mining and machine learning to estimate the present and the past. Prescient approaches utilized to decide the chance of re-admission to the clinic populace of patients nowadays. Such points of interest permit doctors to create superior choices on understanding treatment. Prescient work calls for wide computer instruction mindfulness and utilize.

In the leftover portion we examined firstly the common implications and highlights, their utilize cases, and the portrayal and sorts of analytics of huge information. Area 3 we have advertisement- dressed how enormous information analytics are valuable for the support of wellbeing information and how to foresee them. We have talked about within the fourth segment the distinctive strategies of Enormous Information and Calculations for machine learning. At last, there will be challenges, rules for long haul and

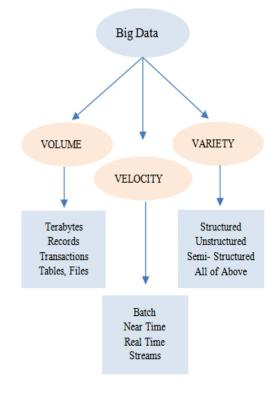


conclusions. This paper too addresses the opensource stage Apache Start. Start is an incubatorstatus Apache cluster computing system which is de- marked to quicken information investigation, run quick programs and type in information. Start bolsters the in-memory preparing instrument that permits information to be questioned much quicker than disk- based drives like Hadoop, as well as common show execution that optimizes subjective administrator charts.

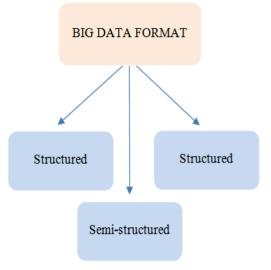
II. BIG DATA

The concept of Big Data refers to the development of technologies and applications that provide legal information to legal entities from the huge amount of data that increases in our lives over time.

However, there are other applications as well. Doug Laney (Gartner) explains Big Data with the 3V platform. This includes increased length, speed and range. "Big Data" in Apache Hadoop (2010) is defined as "data that cannot be collected, managed, and processed efficiently by generalpurpose computers." "Big data is large volume, fast-moving, and high-volume data that requires new information processing to enhance decision making, knowledge discovery, and improvement," Gartner reiterated in 2012.



Volume is represented by material density. The size in terabytes, petabytes or exabytes is usually large. Doug Beaver et al. Facebook actually hosts approximately 2.8 petabytes of data and stores over a million images per second. ... As technology develops, we can use different types of data in different formats. This information is speech, audio, text, images, log files, etc. Big data is available from third parties. Forms are formatted, unformed and semicircular. The figure below shows this.Speed It deals with the speed of data creation and the speed of data processing is time. As mentioned earlier, this information has been created in a unique way since the introduction of digital devices such as smartphones and sensors.



Time refers to the speed of data creation and analysis. As we mentioned above, digital devices such as smartphones and sensors are emerging and we are creating feedback in an unprecedented way.

III. USE OF BIG DATA

Hospital big data refers to patient information in a hospital, such as medical records, diagnoses, x-ray data, medical history, diet foods, doctor and specialist hospital names. Health systems are relying on new technologies to collect all patient details to enable better understanding of care and outcomes in payment models, health management, and patient engagement.

IV. BIG DATA ANYALTICS

Big data analytics is used to capture, organize, analyze and evaluate big data to identify patterns and other important data. Big data analytics is a set of technologies and processes that involve new ways of integrating data to reveal



International Journal of Advances in Engineering and Management (IJAEM) Volume 6, Issue 05 May 2024, pp: 888-894 www.ijaem.net ISSN: 2395-5252

larger, more complex and hidden data than big data. Analysis of relational data varies with the complexity and speed of data processing.

Big data analysis is characterized by extracting relevant information and insights from large amounts of data. The main purpose of these analyzes is to support scientific decision-making by providing dashboards, charts or activity reports for startup and maintenance. This involves the use of analytical and statistical techniques to interpret data and events, test hypotheses, and create accurate predictions of future events. Data mining can be the main subject of big data analysis, which is used to analyze and analyze big data to identify valid and useful data models.

V. TYPE OF BIG DATA ANYALTICS

Big data analytics is generally used in 4 descriptive research categories: analytics, predictive analytics, prescriptive analytics, and diagnostic analytics. Descriptive measurement transforms collected data into useful data for analysis, reporting, monitoring, and visualization through graphical resources such as maps, charts, chart control, and dashboards. Prediction usually comes from making decisions based on available information to make betterdecisions. The description and predictors are relevant to clinical studies as shown in Table.1

ID	1	Functionality
	Analytics	•
1	Descriptive	Used to record
	Analytics	historical data and
		allow you to
		understand what will
		happen and the future.
2	Diagnostic	Investigate the source
	Analytics	of the problem in the
		analysis. It is used to
		find out why events
		happen.
3	Predictive	It uses historical data to
	Analytics	predict the future.
		Everything is a
		guess.Forecasting uses
		different types of
		learning, including
		artificial intelligence
		and data mining, to
		analyze existing
		information and create
	D : .:	scenarios.
4	Prescriptive	
	Analytics	the best steps to explain

Table1.Types of Big Data Analytics

	historical data and can make predictions by extrapolating the data. These parameters are used in special analyzes to find the best solution.
--	--

VI. PREDECTIVE ANAYLSIS IN HEALTHCARE

Two years agopredictive analytics was considered an important method of business intelligence, but its actual applications have gone beyond the core business. Different techniques such as text and multimedia analysis are part of big data analysis. But forecasting, which includes statistical techniques such as data mining and machine learning to predict the future from current and past observations, is one of the most important groups. It's a way to assess whether a patient is at risk for reading today. This information will help doctors make decisions about patient care. Prediction involves global perception and machine learning.

Predicting future outcomes with realistic results is based on different assumptions. Machine learning and regression techniques can be divided into research methods. Predictors have become popular among machine learning techniques due to their success in processing large data sets with consistent features and non-monotonic results. Clinical studies show that machine learning is good for creating predictive models by eliminating large samples.

Predictive analytics helps many life science and healthcare applications. Works to define disease, improve patient care, increase resources, and improve clinical outcomes. Prediction helps companies plan their treatments by optimizing cost.

VII.MACHINE LEARNING ALGORITHMS IN HEALTHCARE

There are many machine learning methods used in many fields for large-scale predictive analysis. Health data analysis focuses on using this health data to support business operations, identification, decision-making, planning, education, early diagnosis, and disease care through a variety of mathematical, predictive, and statistical models and methods.

Machine Learning Recently, computer capabilities have been greatly improved, including image recognition and tagging, speech recognition and translation, artificial intelligence, higher IQ,



disease prediction, and better informed decision making. The goal in such learning applications is often to teach computers to perform as well or better than humans. The recorded data samples are used to train supervised learning algorithms, and then the test results are used for evaluation using the test data.

VIII. MACHINE LEARNING

Machine - Using mathematical calculations, predictions, and performance tests, the processor can leverage historical examples and identify patterns in large, noisy, or complex information that is difficult to visualize. Machine learning is a data analysis method that integrates process improvement. Machine learning enables computers to discover hidden information without being specifically tuned by the process of learning from data.

Machine learning is a branch of computer science that primarily uses analytical tools to enable computers to "read" data (i.e., gradually improve the performance of a given task) without requiring special programming. Mechanistic research studies the analysis and design of algorithms that can learn and predict data algorithms modeled by rigid static instructions, make data-driven predictions or decision making, and create access patterns. Machine learning is used in many activities and certain algorithms that are difficult or impossible to design well; Protects against data breaches of email servers, intruders or criminals. Application examples including OCR, training level, and computer vision.

Predictive models enable clinicians, data scientists, engineers, and technicians to "generate accurate, repeatable decisions and conclusions" and uncover "hidden insights" by analyzing historical connections and data patterns.

IX. STEPS OF APPLYING MACHINE LEARNING

Machine learning mission can be broken-down to the steps below:

- Collection of data
- Exploration and preparation of data
- Training of a data model
- Evaluating performance of the model
- Improving performance of the model

Data needs to be recorded in a digital format suitable for the purpose of the research, and the second level of machine learning requires human-computer interaction. The third level is important to determine how similar the experiences mentioned above are. The fourth phase will be used to determine the performance of the model, which can be tested using valid data. If the quality of the model needs to be increased, the last stage should be taken and advanced techniques should be used.

When these tests are performed, if it is determined that the model can work according to its purpose, it means that the model is suitable for its purpose. Work smoothly. These models should be used to provide predictive data, estimate financial data, create accurate business or information analysis, or perform operational tasks. The success and failure of using the same method can provide important information in the preparation of new models.

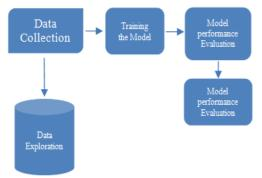


FIG3.ProcessofMachine Learning

X. TYPE OF ALGORITHM

Machine learning involves many algorithms and falls into three main categories depending on the learning process.

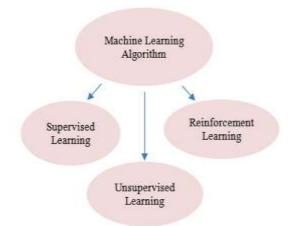


FIG4.TypesofMachine Learning Algorithms



XI. ANALYSIS DIFFERENT MACHINE LEARNING ALGORITHM IN HEALTH SECTOR

In this empirical analysis, various machine learning algorithms are used to analyze health data. Table 1 shows the comparison of various algorithms in machine learning.

Azeem Sarwar and Nasir Kamal proposed the use of machine learning algorithms to predict diabetes in clinical practice in [1].The authors use gadget gaining knowledge of algorithms from the national Institute of Diabetes and Digestive and Kidney sicknesses. SVM, KNN, LR, DT, RF and NB are the subsequent algorithms. Diabetes Prediction were made on the Indian PIMA dataset. SVM and KNN have been shown to have high accuracy in predicting diabetes. The accuracy of these two algorithms is 77%, which is higher than the four algorithms. It can be concluded that SVM and KNN are the best methods for disease prediction.

Dr. P. Saranya and P. Asha presented cancer, a fatal disease with high mortality, in thus increasing the need for disease prediction. Hybrid support vector systems K-means, depthplanning, learning model tracking, and fusion are other algorithms commonly used to improve accuracy and precision.

Presents some research in the field of medicine related to machine learning, such as artificial communication for classification of chest pain. Diagnostic tests are used for long-term diagnosis. Filters are changed all the time to find high-quality data quickly. In examining clinical data for cardiovascular disease prediction using Naive Bayes, neural network, and decision tree algorithm techniques is discussed. Theoretical studies introduce machine learning such as decision trees (C4.5), SVM support machine (support vector machine) and product design.

Neural Network (ANN). Only three algorithms were used, but the authors concluded that the SVM classification model predicted recurrence with increasingly lower accuracy.

The autoregressive (AR) model has developed many methods recently. Hybrid Firefly and Particle Swarm Optimization (FFPSO) is used to transform the raw ECG signal instead of extracting features from the extraction process.

Support Vector Machine is a classification of supervised machine learning. This is an example of binaural classifier based on research studies. It has high accuracy and can track small samples.

Mining algorithmic association rules often render ideas useless. To avoid this concern, the grant decision and trust value should be made well before distribution. And defects can be detected using artificial intelligence (ANN).

Component-based software helps improve software quality and analysis efficiency. Neural networks are a field of research related to many fields, and many people have tried to find suitable reusable products by combining neural networks with software engineering.

Confidentiality and protection of user data when creating communications. Many researchers have developed methods to block sophisticated users.

Machine learning is similar to data mining both look for data patterns. This data is used for machine learning to better understand the program, rather than collecting data based on human understanding, such as data mining. Computer analysis discovers the data structure and adapts the system operation according to Healthcare is still in the early stages of using the new capabilities offered by big data and making decisions successfully. In order to predict accurate results in treatment, we need to use all of the traditional machine learning methods described above.

XII. TOOL USED TO ANALYZE HEALTHCARE DATA-APACHE SPARK

Apache Spark is an alternative to open source Hadoop. It is a holistic data processing tool that includes libraries that provide advanced support for SQL queries (Spark SQL), streaming data, machine learning (MLlib), and graph processing (GraphX). These libraries help increase developer productivity as application servers have to deal with fewer scripts and can easily access more scripts. Data storage management can be simplified by using Resilient Distributed Datasets (RDDs), making Spark faster and easier than Hadoop for cross-analysis (on small datasets). This is more useful if the file is smaller than the available memory. This means that using Apache Spark to process really large files will require a lot of memory. Since the cost of memory is higher than the cost of the hard disk, MapReduce is calculated.

It is more economical than Apache Spark for larger datasets. This also provides a common and integrated approach to big data processing [10]. Streaming: use data in real-time collection and analysis so that data can be retrieved and analyzed instantly.

Spark SQL: executes queries in SQL

Spark MLlib is a useful and handy library for: With machine learning solving related



problems. It includes various classification, regression, clustering and optimization methods for machine learning.

Spark R: Provides the same computing power for math computing and sees the "R" effects. However, its ethical nature reduces time consumption.

Spark GraphX: dedicated to graph analysis.

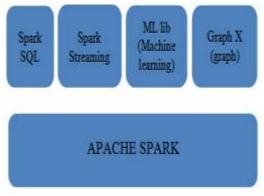


FIG5.Apache Spark

XIII. HEALTHCARE DATA USING APACHE SPARK1 ANALYZING

In healthcare applications, Apache Spark can be used to predict and predict healthcare outcomes for telehealth, diagnostics, drug comparison, data ingestion, medical decision support, patient call matching, personalized medicine. Additionally, the Spark machine learning library can perform large-scale classification, clustering, predictive modeling, and association rule mining. Efficiently manage and analyze data streams from electronic devices and IoT-enabled computers using Spark's streaming library. Spark's computer technology is ideal for centralized health and care management to significantly reduce healthcare costs. Spark's support vector module, random forests, and K-Means clustering libraries are used for large-scale classification. However, SparkML is used to measure, report, alert and monitor health. The data is obtained from Spark SQL and SPARQL and Spark GraphX works as analysis of query data.

XIV. CONCLUSION

In this article, we provide a brief overview of big data the features and information of big dataanalytics that play an important role and affect health. In this article, we also show the comparison of machine learning algorithms. We need to leverage all traditional machine learning methods to accurately predict clinical outcomes. Traditional machine learning models differ in that they are notgeneral and sometimes too long for very large data sets. Therefore, we need to change the algorithm or change it to fit the crisis management data. Hadoop's opensource Apache Spark will be used to solve this problem. It is an integrated data processing engine that includes advanced libraries that support SQL queries (Spark SQL), streaming data, machine learning (MLlib) and graph processing (GraphX) - Apache Spark machine learning library can deploy large datasets. -Dimension classification, clustering, predictive modeling and association policy mining.

XV. ACKNOWLWDGEMENT

We take this Opportunity to express our profound sense of gratitude to all those who helped me in the successful completion of Big Data in Healthcare inMachine Learning. We also acknowledge the efforts of Mr. Vinay Chopra HOD, Department of Computer Applications, DAV Institute of Engineering and Technology for their constant support suggestions and modifications to improve the quality of the paper.

XVI. REFERNECES

- SaiHanumanAkundi,SoujanyaR,MadhuriP M "Big data Analytics in Healthcare using machine learning Algorithm A comparative study"<u>https://doi.org/10.3991/ijoe.v16i13.</u> 18609
- [2]. Muhammad Azeem Sarwar, Nasir Kamal, Wajeeha Hamid and Munam Ali Shah, "Prediction of Diabetes Using Machine Learning Algorithms in Healthcare" in proceedings of the24th International Conference on Automation & Computing, Newcastle University, NewcastleuponTyne,UK,6-7September2018.<u>https://doi.org/10.23919/</u> iconac.2018.8748992
- [3]. P.Saranya,Dr.P.Asha, "Survey on Big Data Analytics in Health Care" in Second InternationalConferenceonSmartSystemsandInve ntiveTechnology(ICSSIT2019)IEEEXplor ePartNumber:CFP19P17-ART;ISBN:978-1-7281-2119-2.<u>https://doi.org/10.1109/icssit46314.2019.8987882</u>
- [4]. DharavathRamesh,Member,IEEE,Pranshu Suraj,andLokendraSaini,"BigdataAnalytic sin Healthcare: A Survey Approach" in IEEE transactions 978-1-4673-6621-2/16/\$31.00 ©2016IEEE
- [5]. Sunil Kumar and Maninder Singh, "Big Data Analytics for Health care Industry:



Impact, Applications, and Tools" in Big Data Mining and Analytics ISSN 222096-06541105/0611pp48-57Volume2, Number 1, March 2019 DOI: 10. 26599/BDMA.2018.9020031

- [6]. B. Nithya and Dr. V. Ilango," Predictive Analytics in Health Care Using Machine LearningTools and Techniques " in International Conference on Intelligent Computing and ControlSystemsICICCS2017;978-1-5386-2745-7/17/\$31.00©2017IEEE.<u>https://doi.org/10.</u> <u>1109/iccons.2017.8250771</u>
- [7]. Andreu-Perez, J., Poon, C.C., Merrifield, R.D., Wong, S.T., & Yang, G.Z. (2015). Bigdataforhealth. IEEE J BiomedHealthInform, 19(4), 1193-1208.
- [8]. Belle, A., Thiagarajan, R., Soroushmehr, S. M., Navidi, F., Beard, D. A., &Najarian, K. (2015). Big dataanalyticsinhealthcare.BioMedResearc h International,2015.
- [9]. Capobianco, E. (2017). Systems and precision medicine approaches to diabetes heterogeneity: a Big Dataperspective.ClinicalandTranslational Medicine,6(1),23
- [10]. Cunha,J.,Silva,C.,&Antunes,M.(2015).He althtwitterbigbatamanagementwithhadoop framework.
- [11]. Procedia ComputerScience,64, 425-